



USB3.1-CM-CM-V1A

1. Description:

USB3.1-CM-CM-V1A is a simple USB3.1 Type C Male to Male pass-through adapter breakout board. It brings all 24 pins of two USB3.1 Type C Male connectors to screw terminal blocks and headers for easy testing, prototyping and breadboard connection. All 24 pins of the Male connector directly connect to another Male connector. User can use the two 12pin headers on both sides of the breakout board to connect to breadboard or prototype PCB. (Note: This pass through board is only for continuity and slow speed signal test, it cannot handle high speed signal.)





2. Features:

- All 24 pins of two USB3.1 Type C Male connectors brought out to headers and screw terminal blocks
- All 24pins of a USB3.2 Type C Male connector directly connect to another Male connector.
- Various connecting method chosen by users.
- 0.9"(22.86mm)X1.2"(30.48mm) board dimensions




Figure 1: Parts inside the kit (Note: the module is not assembled, user can decide which connector to use on the module.)

3. Parts:

- 1) 1pc X USB3.1-CM-CM-V1A PCB
- 2) 2pc X USB3.1 Type C Male Connector
- 3) 2pc X 12pin 0.1"(2.54mm) spacing terminal block
- 4) 1pc X 24pin 0.1"(2.54mm) header




Figure 2: Example of connecting the USB3.1-CM-CM-V1A on a breadboard (Note: This picture only shows the pins spacing, actual use may not be used on a breadboard)












Figure 4: USB3.1-CM-CM-V1A with terminal blocks




Figure 5: Solid Mounting on prototype PCB (Note: This picture only shows the pins spacing, actual use may not be used on a breadboard)

Related products from eLabGuy:



USB3.1-CF-CF-V1A



USB3.1-CM-CF-V1A